Annual Report

Senfin Money Market Fund

FY 2022





HNB Bank PLC

Fund Manager

Senfin Asset Management (Pvt) Ltd

Senfin Money Market Fund

is Licensed and Regulated by the Securities & Exchange Commission of Sri Lanka

Contents

		Page No
1.	Profile of the Fund Management Company	3
2.	Fund Manager's Report	12
3.	Auditors' Report	17
4.	Statement of Financial Position	19
5.	Statement of Profit or Loss and Other Comprehensive Income	20
6.	Statement of Movement in Unit Holders' Funds	21
7.	Statement of Cash Flow	22
8.	Notes to the Financial Statements	23
9.	Declaration of Compliance by Trustee & Management Company	40
10.	Management Company and Fund Information	41

Profile of the fund management company

The Company

Senfin Asset Management (Pvt) Ltd (SFAM) was incorporated in 2010 and licensed by the Securities & Exchange Commission of Sri Lanka (SEC) to manage unit trust funds and third-party portfolios/private portfolios for institutional clients, private provident funds, insurance funds, and high net worth individuals. SFAM was formerly known as Candor Asset Management (Pvt) Ltd and was acquired by Senkadagala Finance PLC in March 2020, with the former's name was changed to Senfin Asset Management (Pvt) Ltd in August of the same year.

SFAM is a wholly-owned subsidiary of Senkadagala Finance PLC, a company licensed by the CBSL. Senkadagala Finance PLC commenced operations in the city of Kandy in 1968 and since then has steadily gained momentum, leveraging the varied partnerships it nurtured throughout the years. Today Senkadagala Finance is one of the largest and most resilient Finance Companies in Sri Lanka with a workforce of approximately 800 people across 100 branches spread around the Island.

Board of Directors

Dr. Prathap Ramanujam - Chairman

Dr. Prathap Ramanujam was the former Chairman of Panasian Power PLC and has extensive experience in the public sector. During the last 14 years in the Public Sector, he was the Permanent Secretary to several Ministries and was responsible for the establishment of the Secretariat for Infrastructure Development & Investments (SIDI), which was instrumental in initiating the first mini hydro project as a Public Private sector project as far back as 1993. Dr. Ramanujam has previously served on the Boards of several financial services institutions including the National Savings Bank, the State Mortgage and Investment Bank and Senkadagala Finance PLC. during his career.

He currently serves as director of Ceylon Grain Elevators PLC, Three Acre Farm PLC and Iconic Development Pvt. Ltd. He also served as a Director in Panasian Power PLC, Manelwela Hydro Power Pvt. Ltd, Panasian Investment Pvt. Ltd, Paddiyapallela Hydropower Pvt. Ltd, and associated companies.

Dr. Ramanujam has a First Class B.Sc. (Hons.) degree from the University of Peradeniya Sri Lanka, a M.Sc. degree in Economics from the University of Bristol, U.K and a Ph.D in Economics from the Australian National University, Canberra, Australia. He worked as a Post-Doctoral Fellow at the Faculty of Economics at the University of Glasgow U.K.

Mr. Sanath Divale Bandaranayake – Executive Director

Mr. Bandaranayake currently serves as an Executive Director / Additional CEO of Senkadagala Finance PLC. Mr. Bandaranayake served at Commercial Bank of Ceylon PLC, the largest and the most awarded bank in Sri Lanka, for 36 years. He has served Commercial Bank in various capacities such as Branch Manager (Kandy, City Office), Chief Manager, Assistant General Manager and Deputy General Manager (Operations) and was a core member of the Management teams which led the Bank to important milestones such as introducing Banking Software to improve the bank's operations (which is very successfully used even today), Holiday Banking and Supermarket Banking. During his career at the Commercial Bank, he was appointed as Director at LankaClear and also served as Director of Commex Sri Lanka S R L (subsidiary of Commercial Bank based in Italy) and ONEzero Company Ltd., (subsidiary of Commercial Bank engaged in the business of Information Technology). He is also a director of Senfin Real Estate (Pvt) Ltd, Senfin Securities Ltd, Senkadagala Insurance Brokers (Pvt) Ltd, Sobhadanavi (Pvt) Ltd & Lakdhanavi (Pvt) Ltd

Mr. Bandaranayake holds a Bachelor's Degree in Physical Sciences from the University of Sri Lanka, Vidyodaya Campus.

Mr. Ravindra Abeysuriya - Director

Mr. Ravi Abeysuriya has over two decades of experience in top management positions in private equity investments, investment banking, credit rating and investment research outsourcing, and has a distinctive track record of establishing highly successful companies from inception in the financial sector in Sri Lanka. He was the Head - Strategic Business Development and Shared Services of Hayleys Group, Managing Director of Amba Research Lanka - a pioneer investment research outsourcing company, Managing Director/CEO of Fitch Ratings Lanka, the Island's first global credit rating agency, and the Head of Corporate Finance at JP Morgan. He was appointed twice as a commission member of the Securities and Exchange Commission of Sri Lanka and was a director of Sri Lanka Insurance, the Island's largest insurance company. He currently serves as director of Seylan Bank PLC, HNB Assurance PLC, Colombo City Holdings PLC, Bio Foods (Private) Limited, Senfin Securities Ltd, CFA Society Sri Lanka, The Sri Lanka Institute of Directors, Straight Sale (Private) Limited and Sharewood Capital (Pvt) Ltd. Further, he is the President of the Association of Alternative Financial Institutions, Sri Lanka, Co-Chair of the National Agenda Committee-Finance and Capital Markets of the Ceylon Chamber of Commerce, and a member of the Code of Conduct Review Committee (CoCRC) of the Central Bank of Sri Lanka (CBSL) appointed by the Monetary Board of CBSL. Mr. Abeysuriya has also functioned as a member of Board Risk Oversight Committee and Financial System Stability Consultative Committee of CBSL and President of several finance and IT associations. He was named as "Lifetime Achievement" award laureate by CFA Institute, USA in 2017 for his outstanding work and dedication to the investment management profession.

Mr. Abeysuriya is a Fellow Member and Chartered Global Management Accountant (CGMA) of the Chartered Institute of Management Accountants, UK, and a Chartered Financial Analyst and has an MBA from Monash University, Melbourne, Australia.

Mr. Sonal Balasuriya -Director

Mr. Sonal Balasuriya holds a First-Class B.Sc. (Hons) degree from the University of Westminster and a Distinction in MA. He also holds Architecture from the Bartlett School of Architecture, University College London. He is a SLIA qualified Chartered Architect as well.

He has gained 3 years of work experience in both the United Kingdom and Sri Lanka before starting his own practice Sonal Balasuriya Architects in 2016. He is the principal architect at Sonal Balasuriya Architects and Design Studio.

Mr. Tilak Collure - Director

Mr. Tilak Collure is a former public officer from the Sri Lanka Administrative Service Special Grade who has held a number of senior positions during 35 years in Government service mainly in the areas of trade, commerce, and logistics. He has served as the Secretary to the following ministries: Ministry of Industry and Commerce, Ministry of Transport, Ministry of Shipping, Ports and Aviation. During his career, Mr. Collure has also headed several major public sector corporate institutions as their CEO/Chairman. He has served as an Independent Non-Executive Director at Senkadagala Finance PLC.

Mr. Collure holds a BSc in Natural Sciences (Colombo) and a Master's in Public Administration with a Merit Award (PIM/University of Sri Jayewardenepura).

Mr. Keshav Balasuriya - Director

Mr. Keshav Balasuriya is an Investment/Portfolio Manager at E.W. Balasuriya & Co (Pvt) Ltd., covering Listed Equities, Fixed Income and Real Estate asset classes since 2013. He is a Treasury Analyst at Senkadagala Finance PLC, since 2016 covering funding and proprietary investments of Senkadagala Finance PLC which has been operating over 50 years. Mr. Keshav Balasuriya has been instrumental in initiating and acquiring Candor Asset Management (Pvt) Ltd from Eagle Proprietary Investment Limited in 2020. He serves as a member of the Investment Committee of Senfin Asset Management (Pvt) Ltd. He is also a director of Senfin Securities Ltd and Senfin Real Estate (Pvt) Ltd.

Mr. Keshav Balasuriya holds an MSc (Hons) degree in Computer Science from the University of Bristol and a Master of Finance (MFin) from the University of Cambridge.

Key Personnel

Ms. Jeevan Sukumaran - Chief Executive Officer

Mr. Sukumaran has in total, experience of over 15 years in Sri Lankan Capital Markets, covering Unit Trusts, Portfolio Management, Equity Analysis and Research, Corporate Finance and Financial Advisory with over 10 years of experience in the Unit Trust Industry. Prior to joining the Company, he was the General Manager/Head of Operations at CT CLSA Asset Management (Pvt) Ltd (CAM), during which time he also acted as the fund manager for all of CAM's Fixed Income Funds. Mr. Sukumaran is also experienced in Corporate Finance and Investment Banking, having worked at CT CLSA Capital, an Investment Bank.

Mr. Sukumaran is also an Associate Member (ACMA) of the Charted Institute of Management Accountants (CIMA-UK) and a Charted Global Management Accountant (CGMA). He is also an Associate Member (ACIM) of the Chartered Institute of Marketing (CIM) holding a Professional Diploma in Marketing.

Mr. Murugiah Rajendran - Head of Compliance

Mr. Murugiah Rajendran has in total over 41 years of experience in banking. He has acquired a skill sets in Risk Management (including Credit Approval, Credit Management, Credit Monitoring, and Remedial Management etc.), Client Coverage, Operational Risk Management, Business Compliance Management and Internal Audit. Mr. Rajendran started banking career with Commercial Bank of Ceylon Ltd, the largest and most awarded bank in SL and served the bank for 16 years mainly in Corporate Banking. He then moved to overseas and worked as Marketing Manager, National Bank of Oman, Abu Dhabi (for 2 years), Director, Standard Chartered Bank, Dubai (12 years) and Vice President Mashreq bank plc, Dubai (11 years).

Mr. Rajendran has completed 'The Credit Skills Component' of the Standard Chartered Bank Credit Programme conducted by the external agency and designated a 'Credit Professional'. Mr. Rajendran is an Associate and Chartered Global Management Accountant (CGMA) Member of the Chartered Institute of Management Accountants – UK (ACMA), and an Associate Member in the Institute of Bankers, Sri Lanka (AIB).

Ms. Monica Wanigasekara - Fund Manager

Ms. Monica Wanigasekara has over 21 years' experience in the local accounting and finance industries of which 18 years are in fund management. Prior to joining the SFAM, she was employed at Employees' Provident Fund, the largest Social Security Scheme in Sri Lanka with total assets of Rs. 772 billion at end 2009 as a fund manager for eight years. Prior to this period, she was employed at Jayasinghe & Co, Chartered Accountants.

Ms. Wanigasekara has a Bachelor of Commerce (Special) (Hons) Degree and a Post Graduate Diploma in Applied Finance from the University of Sri Jayewardenepura, Sri Lanka. She is also a Certified Business Accountant of the Institute of Chartered Accountants of Sri Lanka. She has been employed in the Company from 2011.

Mr. Surath Perera – Fund Manager

Mr. Surath Perera is a Senior Fund Manager who has been in the unit trust industry for over eleven (11) years, of which, eight (8) years have been as a Fund Manager. He joined Senfin in January 2021 and was previously employed at CT CLSA Asset Management (Pvt) Ltd. (CAM), a pioneer asset management company during which time he managed the Comtrust Equity Fund, the flagship fund and one of the first mutual funds launched in Sri Lanka. In addition to managing equity mutual funds, he is also experienced in managing high net worth client portfolios and fixed income portfolios etc.

Mr. Perera has a Second-Class Upper Bachelor of Business Administration (Hons) degree specializing in Accounting from the University of Colombo, Sri Lanka. He is an Associate Member (ACMA) of the Chartered Institute of Management Accountants (CIMA-UK) and Chartered Global Management Accountant (CGMA). He also has Dip.M (CIM) from the Chartered Institute of Marketing (CIM-UK) and has completed Level 1 of the Charted Financial Analyst (CFA) Program

Ms. Nuwan Kalupahana - Finance Manager

Mr. Nuwan Kalupahana has over ten years of experience related to accounting, auditing in industries ranging from unit trusts, distribution and manufacturing. He joined Senfin Asset Management in November 2021, prior to which he was employed at the Debug Group of Companies as the Financial Accountant. He has over six years of unit trust experience at National Asset Management Limited (NAMAL) in the capacity of Assistant Finance Manager.

Mr. Kalupahana is a Bachelor of Business Administration (Finance Special) Degree holder from the University of Colombo Sri Lanka, and is currently reading for the final examinations of Chartered Accountants of Sri Lanka (CA Sri Lanka). He also holds the Registered Investment Advisor (RIA) license from Securities and Exchange Commission of Sri Lanka (SEC) and is a passed finalist of the Association of Accounting Technicians of Sri Lanka (AAT).

Mr. Ravinath Weerakoon - Fund Manager

Mr. Weerakoon accounts for fifteen (15) years in the wealth management industry ranging from equity & fixed income trading to portfolio management. His previous employment was with NDB Wealth Management Ltd., which is one of the largest private asset management companies in the island. He has over ten (10) years of experience in portfolio management and during his tenure at NDB Wealth Management, he has been managing both fixed income and equity portfolios of private

provident funds, societies as well as other discretionary private portfolios ranging from corporates to high-net-worth individuals.

Mr. Weerakoon is also an Associate Member (ACMA) of the Charted Institute of Management Accountants (CIMA-UK) and a Charted Global Management Accountant (CGMA)

Ms. Hesthika Perera - Assistant Registrar

Ms. Hesthika Perera has over 6 years' experience relating to Financial services, operations and back-office functions and has been employed by Senfin Asset Management since March 2020. Prior to joining SFAM, she was employed at Senkadagala Finance PLC as an Operation Executive. She has also worked as an Intern at Bank of Ceylon Pandura City Branch and as a Field Assistant at Bank of Ceylon Card Center for two years as well as having worked as an Operation Executive at WNS Global Pvt Ltd.

Ms. Perera has a Higher National Diploma in Business Finance from the Sri Lanka Institute of Advanced Technological Education (SLIATE), and has completed the Certificate of Banking and Finance from IBS

Nilanka Gamaethige - Head of Client Services & Marketing

Mr. Nilanka Gamaethige has over fifteen years of experience in both international banks and a local bank. While working at both HSBC and Standard Chartered Banks he covered aspects mainly such as Portfolio Management, Proposition Management, PFS Lending, Brand Marketing, Operations, recoveries, branch management, strategic planning. While at Standard Chartered Bank he also worked as a Teller Service Manager and thereafter as the acting Branch Manager at the Negombo branch and a Relationship Manager at the Lipton Circle Branch, Colombo.

In 2016 he moved to DFCC Bank PLC and worked for 5 plus years at retail banking handling the affluent client segment. He was assigned the task of setting up and operating the Negombo Premier center and acquiring affluent clients, which he successfully achieved within a short period of time. He also well contributed to the growth of SME and Corporate sector of the Negombo branch. He also got the opportunity to complete a SME Workshop at JNIBF Hydrabad India. Mr.Gamaethige is currently doing a Degree in Business Management from the Manchester metropolitan university.

Investment Committee

SFAM's investment philosophy is based on fundamental research, long-term focus and strong price discipline. The principle of intelligent investing, through quality decisions based on thorough research and knowledge means that the investment approach is simple and based on understanding fundamentals. SFAM also utilizes the expertise of the investment committee to make industry and entity investment decisions. The Investment Committee consists of experts in the field of asset management and includes the following external members:

Mr. Alastair Corera, CFA

Mr. Alastair Corera is an Executive Director of Orion Fund Management (Pvt) Ltd., a position he has held since 2006. Previously, he was at Fitch Ratings Lanka Ltd. where he headed the Financial Institutions team and was its Country Head from 2004 to 2006. Prior to that he was General Manager at Forbes ABN AMRO Securities (Pvt) Ltd. Mr. Corera is a Chartered Financial Analyst, USA and a Fellow of the Chartered Institute of Management Accountants, UK. He is the Chairman/Independent Non-Executive Director at Citizens Development Business Finance PLC.

Mr. Mahendra Jayasekera

Mr. Mahendra Jayasekera is a Director of Lanka Walltiles PLC, Lanka Tiles PLC, Swisstek (Ceylon) PLC, Lanka Ceramic PLC and Swisstek Aluminium Limited. He is also a Director of Uni Dil Packaging Limited and Uni Dil Packaging Solutions Limited. Mr. Jayasekera holds a BSc Special (Hons) degree in Business Administration from the University of Sri Jayawardenapura and is a Fellow of the Institute of Chartered Accountants of Sri Lanka.

Mr. Keshav Balasuriya

see profile above

Risk Management Committee

- 1. Mr. Sanath Divale Bandaranayake Chairman of the Risk Management Committee
- 2. Mr. Murugiah Rajendran
- 3. Mr. Keshav Balasuriya
- 4. Mr. Jeevan Sukumaran

FUND MANAGER'S REPORT

Dear Investor,

We are pleased to present the Annual Report of the Senfin Money Market Fund for the year ending 31st December 2022.

During the year the country faced severe economic and social challenges mainly owing to foreign exchange shortages which lead to deteriorating macroeconomic fundamentals. Rising global commodity and energy prices, shortages in supply of essential food items and medication, escalating fuel prices and prolonged power cuts added mounting pressure on the local economy. During CY2022, the Monetary Board of the Central Bank of Sri Lanka (CBSL) executed a contractionary monetary policy stance with four rate hikes up to July 2022. Following that, rates were maintained during the latter part of 2022. Consequently, the Standing Deposit Facility Rate (SDFR)¹ stood at 14.50% as at 31 Dec 2022 compared to 5.00% as at 31 Dec 2021 and the Standing Lending Facility Rate (SLFR)¹ stood at 15.50% compared to 6.00% as at 31 Dec 2021. However, the Statutory Reserve Ratio¹ was maintained at 4.00% throughout the subject period.

Movement in Monetary policy



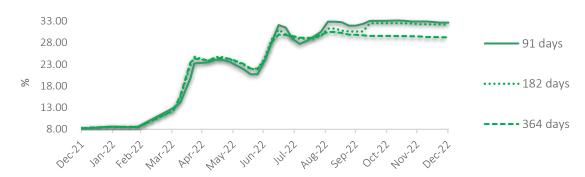
Source: Central Bank of Sri Lanka

In line with the aforesaid changes to the Monetary Policy, Government Security yields as well as market interest rates on deposits offered by commercial banks and other non-bank financial institutions too followed a similar trajectory. Investor demand however, flowed into Treasury Bills and Treasury Bonds as yields reached historically high levels during the 1st half of the year. The benchmark 03, 06 and 12-month yields increased from 8.16%, 8.33% and 8.24% respectively as at the end of December 2021 to 32.64%, 32.20% and 29.27% respectively as at the end of December 2022². Similarly yields on long term government bonds too increased as rates exceeded the 20.00% mark across multiple maturities.

¹ Central Bank of Sri Lanka, Monetary policy review

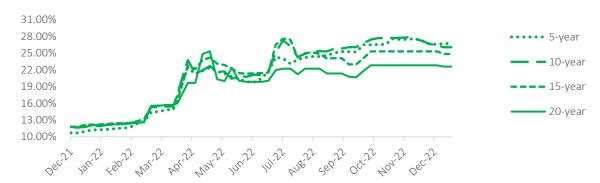
² Central Bank of Sri Lanka, Rates on Government Securities

Treasury Bill Rate Movement



Source: Central Bank of Sri Lanka

Treasury Bond Rate Movement



Source: Central Bank of Sri Lanka

Following the tightening of monetary conditions in the first quarter of 2022, all deposit and lending rates showed an increasing trend, with Average Weighted Prime Lending Rate (AWPLR) increased by 19.86% and Average Fixed Deposit Rate (AWFDR) increased by 12.55% from December 2021 through the end of December 2022.

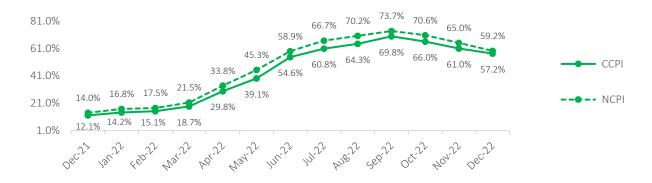
Movement of AWFDR and AWPLR of Commercial Banks (% p.a.) at month-end



Source: Central Bank of Sri Lanka

Headline inflation measured by the year-on-year change in the Colombo Consumer Price Index (CCPI) increased from 12.1% as at the end of December 2021 to 57.2% as at the end of December 2022. We experienced the highest inflation rate on record of 69.8% in September 2022, which was driven by increases in both food and non-food categories. Food inflation rose to 64.4%, and non-food inflation rose by 53.4% in December 2022. Similarly, Inflation measured by the year-on-year change in the National Consumer Price Index (NCPI) increased from 14.0% to 59.2% during the same period. However, year-on-year headline inflation based on both the Colombo Consumer Price Index (CCPI) and the National Consumer Price Index (NCPI) continued to decelerate in December 2022 for the third consecutive month, supported by subdued aggregate demand resulting from tight monetary and fiscal policies.

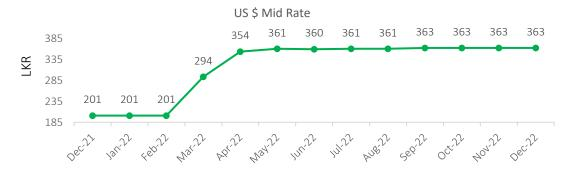
Movement in the CCPI and NCPI (Base: 2013=100)



Source: Department of Census & Statistics

Subsequent to several months of maintaining the exchange rate around Rs. 203 mark, the Rupee was officially floated by CBSL during March 2022. Following that, amidst mounting pressures on the currency, the Sri Lankan Rupee depreciated by a mammoth 44.80% during 2022³.

Movement in the USD/LKR Rate



Source: Central Bank of Sri Lanka

³ Central Bank of Sri Lanka, End of Month Exchange Rates

Fund Performance

The Fund posted a return of 18.06% against the benchmark return of 17.31% as at 31st December 2022, thereby outperforming the benchmark by 0.75%. The Fixed Deposit rates remained lower than Treasury Bill rates during the year and therefore, the Fund has shifted its investments from Fixed Deposits and other short term debt securities to Treasury Bills. The Fund managed to take advantage of this recent spike in interest rates and increased allocations to Treasury Bills, thereby improved the overall carrying yield of the fund.

Fund Performance as at 31st December 2022

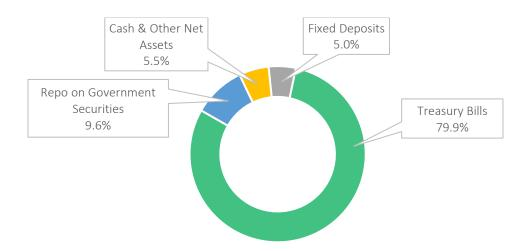
Period	Year to Date	3-months	1-month
Annualized Fund Return	18.06%	24.44%	24.59%
Annualized Benchmark Return	17.31%	31.00%	32.60%

Source: Senfin Asset Management (Pvt) Ltd

Note:

- Benchmark is NDBIB-CRISIL 91 Day T-Bill Index
- Performance data is net of management fees and taxes.
- Returns are annualized.

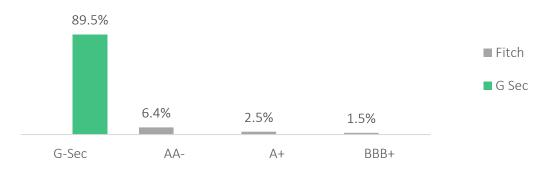
Asset Allocation as a percentage of Net Asset Value as at 31st Dec 2022



Source: Senfin Asset Management (Pvt) Ltd

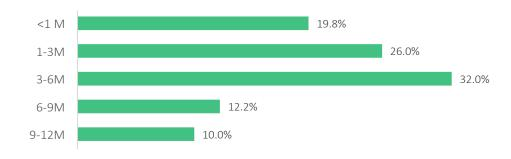
At the end of the reporting period, the fund had invested 89.5% of its total assets in low-risk Treasury Securities, such as Treasury bills and Repo investments. The remaining assets were invested in securities that were rated above investment grade, as shown in the credit profile chart below.

Credit Profile of Fund as at 31st December 2022



Source: Senfin Asset Management (Pvt) Ltd

Maturity Profile of the Fund as at 31st December 2022



Source: Senfin Asset Management (Pvt) Ltd

Subsequent to CY2022 being negatively impacted by economic downturn, CY2023 is largely seen as a year of recovery. It is evident from factors such as inflation heading downwards, gradually reducing interest rates, LKR showing signs of appreciation, increasing tourist arrivals, increasing remittances, uninterrupted power supply and availability of necessities etc. as well as the approval of IMF facility. However, as the government moves ahead with the reforms proposed by the IMF, the uncertainty over the likelihood of a Debt Restructure on Rupee denominated Government Securities, market rates on government securities have been volatile despite rates easing off in 2023.

Given the current macroeconomic and interest rate conditions, our priority is to maximize returns for the fund by investing in high-quality asset classes based on their respective risk profiles. Further, our key priorities are to maintain capital preservation and ensure sufficient liquidity.

Investment Team



Kreston MNS & Co Chartered Accountants Level 1 & 2, Advantage Building 74A, Dharmapala Mawatha Colombo 07

Tel: + 94 (0) 11 2323571-3

+ 94 (0) 11 2301396-7 + 94 (0) 11 2433388

E-mail: audit@kreston.lk Web: www.kreston.lk

Fax:

INDEPENDENT AUDITOR'S REPORT

TO THE UNIT HOLDERS OF SENFIN MONEY MARKET FUND

Report on the Audit of the Financial Statements

Opinion

We have audited the Financial Statements of **SENFIN MONEY MARKET FUND** (the Fund) which comprise the Statement of Financial Position as at 31st December 2022, and the Statement of Comprehensive Income, Statement of Movement in unit holders Fund and Statement of Cash Flows for the year then ended 31st December 2022, and notes to the Financial Statements, including a summary of significant accounting policies exhibited on pages 3 to 22.

In our opinion, the accompanying Financial Statements give a true and fair view of the financial position of the Fund as at 31st December 2022, and of its financial performance and its cash flows for the year then ended 31st December 2022 in accordance with Sri Lanka Accounting Standards.

Basis for Opinion

We conducted our audit in accordance with Sri Lanka Auditing Standards (SLAuSs). Our responsibilities under those standards are further described in the Auditor's Responsibilities for the Audit of the Financial Statements section of our report. We are independent of the Fund in accordance with the ethical requirements of the Code of Ethics issued by Chartered Accountants of Sri Lanka that are relevant to our audit of the Financial Statements and we have fulfilled our other ethical responsibilities in accordance with the Code of Ethics. We believe that the audit evidence we have obtained is sufficient and appropriate to provide a basis for our opinion.

Responsibilities of Management and Those Charged with Governance for the Financial Statements

Management is responsible for the preparation of Financial Statements that give a true and fair view in accordance with Sri Lanka Accounting Standards and for such internal control as management determines is necessary to enable the preparation of Financial Statements that are free from material misstatement, whether due to fraud or error.

In preparing the Financial Statements, management is responsible for assessing the Fund's ability to continue as a going concern, disclosing, as applicable, matters related to going concern and using the going concern basis of accounting unless management either intends to liquidate the Fund or to cease operations, or has no realistic alternative but to do so.

Those charged with governance are responsible for overseeing the Fund's financial reporting process.



Member of Kreston Global UK

Correspondent firm within Grant Thornton International Ltd. (Grant Thornton International)Grant Thornton International and the member and correspondent firms are not a worldwide partnership.

Partners

S Rajanathan FCA, FCMA (UK) I N K Atukorala FCA, ACMA I Ms. H D S C A Tillekeratne FCA, ACMA I K I Skandadasan B.Sc. (Madras), FCA, ACMA I R I Ralasingham FCA, ACMA I N K G V Bandara B.Sc. (Acc) Sp, FCA, ACMA I Ms.S. Sawumiya BBA (Acc) Sp, ACA I P. Dharshan ACA I M.F.M. Mujahid BBA (Col), MBA (PIM-SJP), ACA

Branches

Anuradhapura, Badulla, Batticaloa, Hatton, Jaffna, Kandy, Negombo, Nuwara Eliya, Trincomalee

Auditor's Responsibilities for the Audit of the Financial Statements

Our objectives are to obtain reasonable assurance about whether the Financial Statements as a whole are free from material misstatement, whether due to fraud or error, and to issue an auditor's report that includes our opinion. Reasonable assurance is a high level of assurance, but is not a guarantee that an audit conducted in accordance with Sri Lanka Auditing Standards will always detect a material misstatement when it exists. Misstatements can arise from fraud or error and are considered material if, individually or in the aggregate, they could reasonably be expected to influence the economic decisions of users taken on the basis of these Financial Statements.

As part of an Audit in accordance with Sri Lanka Auditing Standards, we exercise professional judgment and maintain professional skepticism throughout the Audit. We also:

- Identify and assess the risks of material misstatement of the Financial Statements, whether due to fraud or error, design and perform audit procedures responsive to those risks, and obtain audit evidence that is sufficient and appropriate to provide a basis for our opinion. The risk of not detecting a material misstatement resulting from fraud is higher than for one resulting from error, as fraud may involve collusion, forgery, intentional omissions, misrepresentations, or the override of internal control.
- Obtain an understanding of internal control relevant to the audit in order to design audit procedures
 that are appropriate in the circumstances, but not for the purpose of expressing an opinion on the
 effectiveness of the Fund's internal control.
- Evaluate the appropriateness of accounting policies used and the reasonableness of accounting estimates and related disclosures made by management.
- Conclude on the appropriateness of management's use of the going concern basis of accounting and, based on the audit evidence obtained, whether a material uncertainty exists related to events or conditions that may cast significant doubt on the Fund's ability to continue as a going concern. If we conclude that a material uncertainty exists, we are required to draw attention in our auditor's report to the related disclosures in the Financial Statements or, if such disclosures are inadequate, to modify our opinion. Our conclusions are based on the audit evidence obtained up to the date of our auditor's report. However, future events or conditions may cause the Fund to cease to continue as a going concern.
- Evaluate the overall presentation, structure and content of the Financial Statements, including the disclosures, and whether the Financial Statements represent the underlying transactions and events in a manner that achieves fair presentation.

We communicate with those charged with governance regarding, among other matters, the planned scope and timing of the audit and significant audit findings, including any significant deficiencies in internal control that we identify during our audit.

Report on Other Legal and Regulatory Requirements

The Financial Statements are prepared and presented in accordance with and comply with the requirements of the Unit Trust Deed and Collective Investment Scheme Code of 2022 set by the Securities and Exchange Commission of Sri Lanka.

CHARTERED ACCOUNTANTS
COLOMBO
10TH MARCH 2023
ST/UA/Sk
ST-Senfin Money Market Fund(2022)-C8



SENFIN MONEY MARKET FUND

STATEMENT OF FINANCIAL POSITION		31.12.2022 Rs.	31.12.2021 Rs.
	Note		
ASSETS			
Cash and Cash Equivalents	4	92,184,692	7,003,228
Financial Assets at Amortised Cost	5	1,575,270,115	1,907,204,209
TOTAL ASSETS		1,667,454,807	1,914,207,437
UNIT HOLDERS' FUNDS & LIABILITIES			
LIABILITIES			
Accrued Expenses	7	956,098	1,015,241
Total Liabilities (Excluding net assets attributable to Unit Ho	ders)	956,098	1,015,241
UNIT HOLDERS FUNDS			
Net Assets Attributable to Unit Holders		1,666,498,709	1,913,192,196
		1,667,454,807	1,914,207,437

The Accounting Policies and the Notes on pages 7 to 22 form an integral part of these Financial Statements.

The Fund Management Company and the Trustee are responsible for the preparation and presentation of these financial statements in accordance with Sri Lanka Accounting Standards. These financial statements were approved by the Fund Management Company and the Trustee.

Director

Senfin Asset Management (Private) Limited Fund Management Company

Director

Senfin Asset Management (Private) Limited Fund Management Company

10th March 2023



Hatton National Bank

Trustee

SENFIN MONEY MARKET FUND			
STATEMENT OF COMPREHENSIVE INCOME			
FOR THE YEAR ENDED		31.12.2022 Rs.	31.12.2021 Rs.
	Note		
Investment income			
Interest Income	8	248,295,332	136,941,695
Placement Fee Income		148,587	590,180
Total investment income		248,443,919	137,531,875
Less: Expenses			
Management Fees		(3,756,723)	(6,572,328)
Trustee Fees		(2,517,828)	(3,232,527)
Custodian Fees		(268,416)	(259,197)
Audit Fees		(235,750)	(236,007)
Other Expenses		(190,465)	(83,436)
		(6,969,182)	(10,383,495)
Net Profit / (Loss) Before Tax		241,474,737	127,148,380
Less : Income Tax Expense	9		
Net Profit / (Loss) after Tax for the Year		241,474,737	127,148,380
Other Comprehensive Income			_
Total Comprehensive Income for the Year		241,474,737	127,148,380
Increase / (Decrease) in Net Assets Attributable to I	Jnit Holders	241,474,737	127,148,380

The Accounting Policies and the Notes on pages 7 to 22 form an integral part of these Financial Statements.



SENFIN MONEY MARKET FUND		
STATEMENT OF MOVEMENTS IN UNITHOLDERS' FUNDS		
FOR THE YEAR ENDED	2022 Rs.	2021 Rs.
Unitholders' Funds at the beginning of the year	1,913,192,196	1,418,426,600
Received on Creation of Units	775,872,231	1,237,653,804
Paid on Redemption of Units	(1,264,040,455)	(870,036,588)
Increase / (Decrease) in net assets attributable to Unit Holders during the year	241,474,737	127,148,380
Net Increase / (Decrease) due to Unitholders' Transactions	1,666,498,709	1,913,192,196
Income Distribution for the year		
Unitholders' Funds as at 31 December	1,666,498,709	1,913,192,196

The Accounting Policies and the Notes on pages 7 to 22 form an integral part of these Financial Statements.



SENFIN MONEY MARKET FUND

STATEMENT OF CASH FLOWS

FOR THE YEAR ENDED		2022 Rs.	2021 Rs.
	Note		
CASH FLOWS FROM OPERATING ACTIVITIES			
Interest and Placement fees received		293,964,515	117,498,268
Other Expenses paid		(407,109)	(317,235)
Management Fees and Trustee Fees paid		(6,621,216)	(10,396,511)
Net investment in Treasury Securities		(1,103,706,487)	(388,517,110)
Net investment in Commercial Papers		223,852,062	(156, 126, 845)
Net amount received from/(invest in) Fixed Deposits		1,062,209,578	170,624,833
Net investment in Trust Certificates		104,058,345	(104,058,345)
Net cash used in Operating Activities		573,349,688	(371,292,945)
CASH FLOWS FROM FINANCING ACTIVITIES			
Amounts received on Unit Creations		775,872,231	1,237,653,804
Amounts paid on Unit Redemptions		(1,264,040,455)	(870,036,588)
Net cash generated from Financing Activities		(488,168,224)	367,617,216
Net (decrease) / increase in Cash and Cash Equivalents			
during the year		85,181,464	(3,675,729)
Cash and Cash Equivalents at the beginning of the year	4	7,003,228	10,678,957
Cash and Cash Equivalents at the end of the year	4	92,184,692	7,003,228
			The state of the s

The Accounting Policies and the Notes on pages 7 to 22 form an integral part of these Financial Statements.



NOTES TO FINANCIAL STATEMENTS

NOTE 1 - GENERAL INFORMATION

NOTE 1.1 - GENERAL

Senfin Money Market Fund ("the fund") is an open ended fund approved by the Securities and Exchange Commission of Sri Lanka. The fund was launched in September 2014.

The fund is managed by Senfin Asset Management (Private) Limited which is incorporated and domiciled in Sri Lanka. The registered office of the management company is located at 267, Galle Road, Colombo 3. The trustee and custodian of the Fund is Hatton National Bank (HNB) having its place of business at 481, T. B. Jayah Mawatha, Colombo IO.

\The investment objective of the Fund is to provide investors a high level of current income in the short term, consistent with liquidity and stability principle.

NOTE 1.2 - DATE OF AUTHORIZATION FOR ISSUE

The financial statements of the fund for the year ended 31 December 2022 were authorized for issue by the fund management company and the trustee on 7th March 2023.

NOTE 2 - REPARATION OF FINANCIAL STATEMENTS

NOTE 2.1 - BASIS OF PREPARATION

The financial statements are prepared and presented in accordance with and comply with the relevant Sri Lanka Accounting Standards issued by the Institute of Chartered Accountants of Sri Lanka. The statement of financial position is presented on a liquidity basis and assets and liabilities are presented in decreasing order of liquidity and are not distinguished between the current and non-current. The financial statements have been prepared on the historical cost basis unless otherwise indicated. The financial statements are presented in Sri Lankan rupees (Rs.).

NOTE 2.1.1 - STATEMENT OF COMPLIANCE

The financial statements which comprise the statement of financial position as at 31 December 2022, statement of profit or loss and other comprehensive income, statement of movements in unit holders' funds and statement of cash flows for the year then ended, and a summary of significant accounting policies and other explanatory information have been prepared and presented in accordance with Sri Lanka Accounting Standards.

NOTE 2.2 SIGNIFICANT ACCOUNTING JUDGEMENTS, ESTIMATES AND ASSUMPTIONS

The preparation of financial statements in conformity with Sri Lanka Accounting Standards requires management to make judgements, estimates and assumptions that affect the application of policies and reported amounts of assets and liabilities, income and expenses.

In the selection and application of the company's accounting policies, which are described below, the fund management company is required to make judgements and assumptions and use assumptions in measuring items reported in the financial statements. These estimates are based on management's knowledge of current facts and circumstances, and assumptions based on such knowledge and expectations of future events. Actual results may differ from such estimates.



NOTE 2.2 SIGNIFICANT ACCOUNTING JUDGEMENTS, ESTIMATES AND ASSUMPTIONS (CONTD.)

The estimates and underlying assumptions are reviewed on an ongoing basis. Revisions to accounting estimates are recognized in the period in which the estimates were revised if the revision affects only that period or in the period of the revision and future periods as well, if the revision affects both the current and future periods.

Management considers credit, liquidity and market risk and assesses the impact on valuation of investments when determining the fair value.

Fair value of the financial instruments are determined by observable market prices or rates where available.

NOTE 2.3 - SUMMARY OF SIGNIFICANT ACCOUNTING POLICIES

Accounting policies set out below have been applied consistently to all periods presented in these financial statements.

NOTE 2.3.1 - FINANCIAL ASSETS

(i) Recognition and initial measurement

Debt securities issued are initially recognised when they are originated. All other financial assets and financial liabilities are initially recognised when the fund becomes a party to the contractual provisions of the instrument.

A financial asset is initially measured at fair value plus or minus, for an item not at fair value through profit or loss (FVTPL), transaction costs that are directly attributable to its acquisition or issue. A receivable without a significant financing component is initially measured at the transaction price.

(ii) Classification

On initial recognition, a financial asset is classified as measured at: Amortised Cost.

Financial assets are not reclassified subsequent to their initial recognition unless the fund changes its business model for managing financial assets in which case all affected financial assets are reclassified on the first day of the first reporting period following the change in the business model.

A financial asset is measured at amortised cost if it meets both of the following conditions:

- it is held within a business model whose objective is to hold assets to collect contractual cash flows; and
- its contractual terms give rise on specified dates to cash flows that are solely payments of principal and interest on the principal amount outstanding.
- The fund's financial assets classified under amortised cost include treasury securities, commercial papers, trust certificates, fixed deposits and placement fee receivables.



NOTE 2.3.1 - FINANCIAL ASSETS (CONTD.)

(iii) Subsequent measurement and gains and losses

Financial assets at	These assets are subsequently measured at amortised cost using the				
amortised cost	effective interest method. The amortised cost is reduced by impairment				
	losses, if any. Interest income, foreign exchange gains and losses and				
	impairment are recognised in profit or loss. Any gain or loss of derecognition is recognised in profit or loss.				

Financial liabilities are classified as measured at amortised cost. Other financial liabilities are subsequently measured at amortised cost using the effective interest method.

Financial liabilities measured at amortised cost include accrued expenses and other payables.

NOTE 2.3.3 - DERECOGNITION

Financial Assets

The fund derecognises a financial asset when the contractual rights to the cash flows from the financial asset expire, or it transfers the rights to receive the contractual cash flows in a transaction in which substantially all of the risks and rewards of ownership of the financial asset are transferred or in which the fund neither transfers nor retains substantially all of the risks and rewards of ownership and it does not retain control of the financial asset.

The fund enters into transactions whereby it transfers assets recognised in its statement of financial position but retains either all or substantially all of the risks and rewards of the transferred assets. In these cases, the transferred assets are not derecognised.

Financial Liabilities

The fund derecognises a financial liability when its contractual obligations is discharged or cancelled, or expires. The fund also derecognises a financial liability when its terms are modified and the cash flows of the modified liability are substantially different, in which case a new financial liability based on the modified terms is recognised at fair value.

On derecognition of a financial liability, the difference between the carrying amount extinguished and the consideration paid (including any non-cash assets transferred or liabilities assumed) is recognised in profit or loss.

NOTE 2.3.4 - OFFSETTING OF FINANCIAL INSTRUMENTS

Financial assets and financial liabilities are offset and the net amount reported in the statement of financial position if, and only if:

- There is a currently enforceable legal right to offset the recognised amounts and
- There is an intention to settle on a net basis, or to realise the assets and settle the liabilities simultaneously.

NOTE 2.3.5 - IMPAIRMENT

The fund recognises loss allowances for expected credit losses (ECLs) on financial assets measured at amortised cost.

The fund measures loss allowances at an amount equal to lifetime ECL, except for bank balances for which credit risk (i.e. the risk of default occurring over the expected life of the financial instrument) has not increased significantly since initial recognition which are measured as 12-month ECL.

Lifetime ECLs are the ECLs that result from all possible default events over the expected life of a financial instrument.12-month ECLs are the portion of ECLs that result from default events that are possible within 12 months after the reporting date (or a shorter period if the expected life of the instrument is less than 12 months). The maximum period considered when estimating ECLs is the maximum contractual period over which the fund is exposed to credit risk.

Credit-impaired financial assets

At each reporting date, the fund assesses whether financial assets carried at amortised cost are credit-impaired. A financial asset is 'credit-impaired' when one or more events that have a detrimental impact on the estimated future cash flows of the financial asset have occurred.

Evidence that a financial asset is credit-impaired includes the following observable data: -

- Significant financial difficulty of the borrower or issuer;
- A breach of contract such as a default or being more than 90 days past due;
- The restructuring of a loan or advance by the company on terms that it would not consider otherwise;
- It is probable that the borrower will enter bankruptcy or other financial reorganization.

As of the statement of financial position date the fund has not observed any of the above thus no impairment provision has been recognized in the financial statements.

Presentation of allowance for ECL in the statement of financial position

Loss allowances for financial assets measured at amortised cost are deducted from the gross carrying amount of the assets.

Write-offs

The gross carrying amount of a financial asset is written off (either partially or in full) to the extent that there is no realistic prospect of recovery.

NOTE 2.3.6 - RECOGNITION OF INCOME

Income is recognized to the extent that it is probable that the economic benefits will flow to the fund and the revenue can be reliably measured. The following specific criteria must also be met before interest income is recognised.



NOTE 2.3.6 - RECOGNITION OF INCOME (CONTD.)

(i) Interest income

For all financial instruments measured at amortized cost, interest income is recorded using the effective interest rate (EIR), which is the rate that exactly discounts the estimated future cash payments or receipts through the expected life of the financial instrument or a shorter period, where appropriate, to the net carrying amount of the financial asset.

NOTE 2.3.7 - CASH AND CASH EQUIVALENTS

Cash and cash equivalents in the statement of financial position comprise of cash at bank.

The cash flow statement has been prepared using the direct method.

For the purpose of the statement of cash flows, cash and cash equivalents consist of cash and cash equivalents as defined above.

NOTE 2.3.8 - INCOME TAX

The fund is not liable to pay income tax as at the reporting date in accordance with Inland Revenue Act No. 24 of 2017 as amended by the Inland Revenue (Amendment) Act No. 10 of 2021. The fund's income generated through investment business are treated as "pass through vehicles" under the provisions of Inland Revenue Act No. 24 of 2017 as amended by the Inland Revenue (Amendment) Act No. 10 of 2021.

NOTE 2.3.9 - EXPENSES

The management, trustee and custodian fees of the fund as per the trust deed is as follows,

Management fee - 0.25% p.a. of net asset value of the fund calculated on a daily basis

(reduced the management fee rate from 0.6% to 0.25% with effect

from 15th April 2021)

Trustee fee - 0.15% p.a. of net asset value of the fund calculated on a daily basis

Custodian fee - Flat fee of Rs. 20,000/- per month



NOTE 2.3.10 - UNITHOLDERS' FUNDS

Unitholders' funds have been calculated as the difference between the carrying amounts of the assets and the carrying amounts of the liabilities, other than those due to unit holders as at the reporting date.

1. Financial risk management

Risks arising from holding financial instruments are inherent in the fund's activities, and are managed through a process of ongoing identification, measurement and monitoring. The fund is exposed to credit risk, market risk, and liquidity risk.

Financial instruments of the fund comprise investments in treasury bills/bonds under repurchase agreements, fixed deposits, commercial papers, trust certificates and money market deposits for the purpose of generating a return on the investment made by unit holders, in addition to cash at bank and other financial instruments such as receivables and payables, which arise directly from its operations.

The fund manager is responsible for identifying and controlling the risk that arise from these financial instruments. The fund manager agrees on policies for managing each of the risks identified below.

The risks are measured using a method that reflects the expected impact on the statement of profit or loss and other comprehensive income and statement of financial position of the fund from reasonably possible changes in the relevant risk variables. Information about these risk exposures at the reporting date, measured on this basis, is disclosed below.

The fund manager also monitors information about the total fair value of financial instruments exposed to risk, as well as compliance with established investment mandate limits. These mandate limits reflect the investment strategy and market environment of the fund, as well as the level of risk that the fund is willing to accept, with additional emphasis on selected industries. This information is prepared and reported to relevant parties within the fund manager on a regular basis as deemed appropriate, including the fund manager, other key management, investment committee, and ultimately the trustee of the fund.

Concentration of risk arises when a number of financial instruments or contracts are entered in to with the same counterparty, or where a number of counterparties are engaged in similar business activities, or activities in the same geographic region, or have similar economic features that would cause their ability to meet contractual obligations to be similarly affected by changes in economics, political or other conditions.

a) Credit risk

Credit risk is the risk that the counterparty to the financial instruments will fail to discharge an obligation and cause the fund to incur a financial loss of interest and/or principal.

The fund's exposure to credit risk from its financial assets arises from default of the counterparty, with the current exposure equal to the carrying amount of financial assets as at the reporting date. It is the fund's policy to enter into contracts with reputable counterparties.

The fund is also subject to credit risk on its bank balances and investment in commercial papers. The credit risk exposure on these instruments is not deemed to be significant.



NOTES TO FINANCIAL STATEMENTS (CONTD.) NOTE 2.3.10 - UNITHOLDERS' FUNDS (CONTD.)

a) Credit risk (Contd.)

The funds' maximum exposure to credit risk can be analysed as follows;

2022 Counterparty	Credit rating	Rating agency
NSB Fund Management Company Ltd	AAA	Fitch Rating
Richard Pieris Finance Ltd	AA-	Fitch Rating
Commercial Bank of Ceylon PLC	AA-	Fitch Rating
Peoples Leasing & Finance PLC	A+	Fitch Rating
Sierra Cables PLC	A+	Fitch Rating
Peoples Bank	AA-	Fitch Rating
Cargills Bank	A+	Fitch Rating
Bank Of Ceylon	AA-	Fitch Rating
National Development Bank PLC	А	Fitch Rating
Singer Finance PLC	A-	Fitch Rating
HNB Finance PLC	А	Fitch Rating
Senkadagala Finance PLC	BBB+	Fitch Rating
CBC Finance Ltd	А	Fitch Rating
Siyapatha Finance PLC	А	Fitch Rating
Union Bank PLC	BBB-	Fitch Rating
National Savings Bank	AAA	ICRA
LOLC Holdings PLC	A	ICRA
First Capital Treasuries Ltd	А	ICRA
Vallible Finance PLC	BBB+	ICRA
Softlogic Capital PLC	BB	ICRA
2021 Counterparty	Credit rating	Rating agency
HNB Finance PLC	A	Fitch Rating
Peoples Leasing & Finance PLC	A+	Fitch Rating
Cargills Bank	AA-	Fitch Rating
Richard Pieris Finance Ltd	AA-	Fitch Rating
Siyapatha Finance PLC	А	Fitch Rating
CBC Finance Ltd	А	Fitch Rating



NOTES TO FINANCIAL STATEMENTS (CONTD.) NOTE 2.3.10 - UNITHOLDERS' FUNDS (CONTD.)

1. Financial risk management (Contd.)

a) Credit risk (Contd.)

Singer Finance PLC	A+	Fitch Rating
Senkadagala Finance PLC	BBB+	Fitch Rating
LOLC Holdings PLC	Α	ICRA
First Capital Holdings PLC	А	ICRA
Commercial Leasing & Finance PLC	Α	ICRA
Softlogic Capital PLC	BBB+	ICRA
Vallible Finance PLC	BBB+	ICRA

b) Market risk

Market risk represents the risk that the value of the fund's investments portfolios will fluctuate as a result of changes in market prices. However, the fund's exposure to price risk and currency risk are deemed negligible as all its investments are short term fixed income securities denominated in Sri Lankan Rupees. While market risk cannot be eliminated the fund manager will attempt to reduce this risk by diversifying the fund's investment portfolio in line with investment objectives of the fund.

c) Interest rate risk

Interest rate risk is the risk that the value of a financial instrument will fluctuate as a result of changes in market interest rates.

The fund's interest bearing financial assets expose it to risks associated with the effects of fluctuations in the prevailing levels of market interest rates on its financial position and cash flows. The risk is measured using sensitivity analysis. Since the fund had not held financial instruments with variable interest rates as at 31 December 2022 and 31 December 2021, it was not exposed to interest rate risk. Hence a sensitivity analysis has not been presented. The table below summarises the fund's exposure to interest rate risks.



NOTE 2.3.10 - UNITHOLDERS' FUNDS (CONTD.)

1. Financial risk management (Contd.)

c) Interest rate risk

31 December 2022	Floating interest rate	Fixed interest rate	Non- interest bearing	Total
	Rs.	Rs.	Rs.	Rs.
Financial assets				
Cash and cash equivalents	-	92,179,692	5,000	92,184,692
Financial assets - Amortised cos	st -	1,575,270,115	-	1,575,270,115
Total exposure	-	1,667,449,807	5,000	1,667,454,807

31 December 2021

31 December 2021	Floating interest rate	Fixed interest rate	Non- interest bearing	Total
Financial assets	Rs.	Rs.	Rs.	Rs.
rilialiciai assets				
Cash and cash equivalents	-	6,998,228	5,000	7,003,228
Financial assets -Amortised cost	-	1,906,906,763	297,446	1,907,204,209
Total exposure	-	1,913,904,991	302,446	1,914,207,437

d) Liquidity risk

Liquidity risk is the risk that the fund will encounter difficulty in raising funds to meet its obligation to pay unitholders. Exposure to liquidity risk arises because of the possibility that the fund could be required to pay its liabilities or redeem its units earlier than expected. Units are redeemable at the unitholder's options based on the fund's net asset value per unit at the time of redemption.

The fund manages its obligation when required to do so and its overall liquidity risk by:

- Investing primarily in financial instruments, which under normal market conditions are readily convertible to cash.
- Investing within established limits to ensure there is no concentration of risk.
- Maintaining sufficient cash and cash equivalents to meet normal operating requirements and expected redemption requests. The unit trust code requires a minimum of 3% of the deposited property to be maintained in cash or near cash. (near cash means investments such as bank/call deposits, repurchase agreements with maturities of less than 3 months, commercial paper endorsed or guaranteed by a Licensed Commercial Bank or Licensed Specialized Bank with maturities of less than 3 months and government securities including government bonds with maturities of less than one year which can be readily convertible into cash.)
- Requiring at least 14 days prior written notice for unitholder redemption equal to or greater than 3% of the net asset value of the fund
- Continually search for new investors



NOTES TO FINANCIAL STATEMENTS (CONTD.) NOTE 2.3.10 - UNITHOLDERS' FUNDS (CONTD.)

1. Financial risk management (Contd.)

d) Liquidity risk

The time frame for return of cash to investors is five business days in which time investments may be recalled for redemption payouts. In addition, as per the Unit Trust Code and the Trust Deed, if the redemption value is 3% or more of the net assets value of the fund, the unit holder is required to give a minimum of 14 days prior notice. Further, the fund is also permitted to borrow up to 15% of the deposited property for redemption payouts. No such borrowings have arisen during the period.

Other financial liabilities have no contractual maturities. Due to the short-term nature of these financial instruments, carrying value approximates fair value.

The table below summarises the fund's non derivative financial assets and liabilities with contractual maturities into relevant maturity groupings based on the remaining period at the end of the reporting period.

31 December 2022	Less than 30 days	31 - 90 days	91 – 180 days	181 – 365 days	Total
Financial assets	329,571,252	434,239,650	534,036,842	369,607,063	1,667,454,807
Financial liabilities	610,981	345,117	-	-	956,098
31 December 2021					
Financial assets	791,139,810	317,645,249	570,195,917	235,226,461	1,914,207,437
Financial liabilities	689,231	326,010	-	-	1,015,241



NOTE 2.3.10 - UNITHOLDERS' FUNDS (CONTD.)

1. Financial risk management (Contd.)

e) Capital risk management

Unitholders' funds have been calculated as the difference between the carrying amounts of the assets and the carrying amounts of the liabilities.

Disclosures relevant to unitholders' funds are as follows;

The movement in the unitholders' funds for the years 2022 and 2021.

I. In terms of value

••	in terms of value	2022 Rs.	2021 Rs.
	Unitholders' funds as at 01 January Creations during the year	1,913,192,196 775,872,231	1,418,426,600 1,237,653,804
	Redemptions during the year Increase in net assets attributable to unitholders during the year	(1,264,040,455) 241,474,736	(870,036,588) 127,148,380
	Unitholders' funds as at 31 December	1,666,498,709	1,913,192,196
II.	In terms of number of units		
	Opening number of units as at 01 January	119,907,297	94,758,633
	Unit creations during the year	44,725,566	80,842,148
	Unit redemptions during the year	(76,162,834)	(55,693,484)
	Closing number of units as at 31 December	88,470,029	119,907,297

As stipulated within the trust deed, each unit represents a right to an individual share in the fund and does not extend to a right to the underlying assets of the fund. There are no separate classes of units and each unit has the same rights attaching to it as all other units of the fund.



NOTES TO THE FINANCIAL STATEMENT	S (CONTD.)		31.12.2022 Rs.	31.12.2021 Rs.
NOTE 4 - CASH & CASH EQUIVALENTS				
HNB Current Account			5,000	5,000
HNB Money Market Account			50,086,424	6,737,836
Cargills Bank Money Market Account			42,093,268	260,392
			92,184,692	7,003,228
NOTE 5 - FINANCIAL ASSETS - AMORTIS	ED COST			
Commercial Papers (Note 5.1)				231,543,378
Fixed Deposits (Note 5.2)			82,805,696	1,172,726,541
Trust Certificates (Note 5.3)			-	108,175,547
Treasury Securities (Note 5.4)			1,492,416,474	394,461,297
Placement Fee Receivable				297,446
Other Receivable			47,945	-
			1,575,270,115	1,907,204,209
		Holdings		Holdings
		as a % of		as a % of
	31.12.2022	net asset	31.12.2021	net asset
	Rs.	value	Rs.	value
NOTE 5.1 - COMMERCIAL PAPERS				
LOLC Holdings PLC			79,556,442	4.2%
First Capital Holdings PLC			75,757,141	4.0%
Softlogic Capital PLC		12	76,229,795	4.0%
	<u> </u>		231,543,378	12.1%
NOTE 5.2 - FIXED DEPOSITS				
HNB Finance PLC			82,576,967	4.39
Peoples Leasing & Finance PLC			282,397,531	14.89
Senkadagala Finance PLC	25,220,766	1.5%	63,820,274	3.39
Cargills Bank	25,220,700	1.570	103,978,083	5.4%
Richard Pieris Finance Ltd			57,070,126	3.09
Siyapatha Finance PLC			282,559,657	14.89
CBC Finance Ltd			197,377,066	10.39
Vallible Finance PLC			50,541,124	2.69
Singer Finance (Lanka) PLC			52,405,713	2.79
Peoples Bank	57,584,930	3.5%	-	
	82,805,696	5.0%	1,172,726,541	61.3%
NOTE 5.3 - TRUST CERTIFICATES				
Dighard Dioria Finance 144			99 404 999	4.00
Richard Pieris Finance Ltd Commercial Leasing & Finance PLC			88,164,808 20,010,739	4.6% 1.0%
Commercial Leasing & Finance FLC				
COLOMBO +			108,175,547	5.69
General Account				

	Holdings as a % of		Holdings as a % of
31.12.2022	net asset	31.12.2021	net asset
Rs.	value	Rs.	value
1,332,223,597	79.9%	69,674,090	3.6%
160,192,877	9.6%	324,787,207	17.0%
1,492,416,474	89.6%	394,461,297	20.6%
		319,785,426	16.7%
		5,001,781	0.3%
160,192,877	9.6%		-
160,192,877	9.6%	324,787,207	17.0%
	Rs. 1,332,223,597 160,192,877 1,492,416,474	as a % of net asset value 1,332,223,597 79.9% 160,192,877 9.6% 1,492,416,474 89.6%	as a % of net asset value Rs. 1,332,223,597 79.9% 69,674,090 160,192,877 9.6% 324,787,207 1,492,416,474 89.6% 394,461,297 319,785,426 5,001,781 160,192,877 9.6% -


NOTE 6 - FAIR VALUE OF FINANCIAL INSTRUMENTS

Financial assets and financial liabilities not carried at fair value Assets for which fair value approximates carrying value:

For financial assets and financial liabilities that have a short term maturity (original maturities less than a year), it is assumed that the carrying amounts approximate their fair values.

Accordingly, the following is a list of financial instruments whose carrying amount is a reasonable approximation of fair value.

Assets		Liabilities		
Financial Assets - at amortized cost Cash and Cash Equivalents		Accrued Expenses		
			31.12.2022 Rs.	31.12.2021 Rs.
NOTE 7 - ACCRUED EXPENSES			KS.	KS.
Management Fees			340,693	404,865
Trustee Fees			245,740	262,352
Custodian Fees			24,548	22,014
Audit and Tax Consultancy Fees			345,117	326,010
			956,098	1,015,241
NOTE 8 - INVESTMENT INCOME				
NOTE 8.1 - INTEREST ON				
Fixed Deposits			46,687,268	96,733,423
Commercial Papers			11,739,816	10,360,196
Treasury Securities			175,016,441	22,722,348
Trust Certificates			2,977,878	5,569,695
Debentures			3 1 1 1 1 1 1 1 1 1 1 1 1 1 1 1 1 1 1 1	292,961
Interest on Money Market Bank Accounts			11,573,044	1,212,884
NOTE 8.2 - NET GAINS ON				
Treasury Bills			300,885	50,188
			248,295,332	136,941,695
	11	SION MAS		



As per the Inland Revenue Act No. 24 of 2017 as amended by the Inland Revenue (Amendment) Act No. 10 of 2021, the fund is deemed as conducting eligible investment business and is treated as a tax pass through vehicle. Hence, no provision for the income tax was made in the financial statements.

	31.12.2022 Rs.	31.12.2021 Rs.
NOTE 9.1 - INCOME TAX RECEIVABLE		
Income Tax Receivable Impairment for Income Tax Receivable	1,134,473 (1,134,473)	1,134,473 (1,134,473)

The net income tax receivable comprised of withholding tax (WHT) of Rs. 1,134,473. The Fund Manager intends to claim the WHT recoverable by means of a refund. Due to uncertainties in recoverability, an impairment provision is made against the income tax receivable balance amounting to Rs. 1,134,473.

NOTE 10 - CAPITAL COMMITMENTS

There were no significant capital and financial commitments as at the reporting date.

NOTE 11 - EVENTS OCCURRING AFTER REPORTING DATE

There have been no significant events occurring after the reporting date that required adjustments to or disclosures in the financial statements.

NOTE 12 - CONTINGENCIES

There were no significant contingencies existing as at the reporting date that required adjustments to or disclosures in the financial statements.

NOTE 13 - RECONCILIATION BETWEEN THE NET ASSET VALUE AS PER FINANCIAL STATEMENTS AND THE PUBLISHED NET ASSET VALUE

	2022	2021
45TON	Rs.	Rs.
Net asset value as per financial statements Adjustments - Audit fee under provision	1,666,498,709 45,110	1,913,192,196 -
Published net asset value	1,666,543,819	1,913,192,196
Published number of units as at 31 December Net asset value per unit	88,470,029 18.8374	119,907,297 15.9556

NOTE 14 - UNITS IN ISSUE AND UNIT PRICE

No. of units in issue and deemed to be in issue as at 31 December 2022 was 88,470,029 (2021 - 119,907,296.5) and net assets value per unit as at 31 December 2022 was Rs. 18.8374 (2021 - Rs15.9556.).



NOTE 15 - RELATED PARTY DISCLOSURE

NOTE 15.1 - MANAGEMENT COMPANY AND TRUSTEE

The Management Company is Senfin Asset Management (Private) Limited.

The Trustee to the fund is Hatton National Bank (HNB) PLC.

NOTE 15.2 - KEY MANAGEMENT PERSONNEL

Key management personnel includes persons who were directors of Senfin Asset Management (Private) Limited at any time during the financial year.

i) Directors

Dr. Prathap Ramanujam

Mr. Darshan Ravindra Abeysuriya

Mr. Sanath Bandaranayake

Mr. Sonal Balasuriya

Mr. Keshav Balasuriya

Mr. Tilak Collure

ii) Other key management personnel

Other persons with responsibility for planning, directing and controlling the activities of the fund, directly or indirectly during the financial year are given below;

Ms. Ineka Dunuwille - Chief Executive Officer (to 31st October 2022)

Mr. Jeevan Sukumaran-Chief Executive Officer (from 1 st November 2022)

Ms. Monica Wanigasekara - Fund Manager

Mr. Surath Perera - Fund Manager

Mr. Ravinath Weerakoon - Fund Manager

Mr. Murugiah Rajendran - Head of Compliance

Mr. Nilanka Gamaethige - Head of Client Services & Marketing

Mr. Nuwan karunadasa - Assistant Manager Finance

NOTE 15.3 - KEY MANAGEMENT PERSONNEL COMPENSATION

There were no payments made to the directors of Senfin Asset Management (Private) Limited during the year by the fund.

Other Key management personnel are paid by Senfin Asset Management (Private) Limited. Payments made from the fund to Senfin Asset Management (Private) Limited do not include any amounts directly attributable to the compensation of key management personnel.

NOTE 15.4 - OTHER TRANSACTIONS WITHIN THE FUND

Apart from those details disclosed in note 15.5 and 15.6, key management personnel have not entered in to any other transactions involving the Fund during the financial year.





NOTE 15 - RELATED PARTY DISCLOSURE (CONTD.)

NOTE 15.5 - RELATED PARTY UNIT HOLDING

The following are the units held by related parties.

	Relationship	No. of Units	Value of units held Rs.	Total interest held as a % of NAV
As at 31 December 2022				
Unit holders				
Senkadagala Finance PLC	Parent Company of the Management Company	13,587,749.6	255,957,874	15.36%
Senfin Asset Management (Pvt) Ltd	Management Company	946,985.4	17,838,743	1.07%
Mr. Sanath Bandaranayake	Director of Management Company	630.2	11,871	0.00%
Mr. Tilak Collure	Director of Management Company	31,895.0	600,819	0.04%
Ms. Ineka Dunuwille	Former Chief Executive Officer Management Company	40,838.5	769,291	0.05%
Ms. Monica Wanigasekara	Fund Manager	861.9	16,236	0.00%
Mr. Surath Perera	Fund Manager	6,630.6	124,903	0.01%
Mr. Ravinath Weerakoon	Fund Manager	398.1	7,499	0.00%
Mr. Nilanka Gamaethige	Head of Client Services & Marketing	1,354.9	25,523	0.00%
Mr. Nuwan Karunadasa	Assistant Manager Finance	371.2	6,992	0.00%
Ms.Hesthika Perera	Registrar of the Fund Management Company	1,538.7	28,985	0.00%
As at 31 December 2021 Unit holders				
Senkadagala Finance PLC	Parent Company of the Management Company	33,799,897.1	539,297,638	28.19%
Senfin Asset Management (Pvt) Ltd	Management Company	2,106,310.8	33,607,453	1.76%
Mr. Sanath Bandaranayake	Executive Director of Management Company	630.2	10,055	0.00%
Mr. Tilak Collure	Director of Management Company	31,895.0	508,904	0.03%
Ms. Ineka Dunuwille	Chief Executive Officer Management Company	252,453.1	4,028,041	0.21%
Ms. Monica Wanigasekara	Fund Manager	2,227.6	35,543	0.00%
Mr. Surath Perera	Fund Manager	6,630.6	105,795	0.01%
Mr. Ravinath Weerakoon	Fund Manager	76,702.8	1,223,839	0.06%





NOTE 15 - RELATED PARTY DISCLOSURE (CONTD.)

NOTE 15.6 - TRANSACTIONS WITH AND AMOUNTS DUE TO/ FROM RELATED PARTIES

Transactions with related parties are disclosed below:

	Transactions during the year		Payables as at 31 December	
	2022	2021	2022	2021
	Rs.	Rs.	Rs.	Rs.
Management fees to Senfin Asset Management (Pvt) Ltd	3,756,723	6,572,328	340,693	404,865
Trustee fees to HNB PLC	2,517,828	3,232,527	245,740	262,352
Custodian fee with HNB PLC	268,416	259,197	24,548	22,014
Interest income on HNB PLC Money Market Account	5,734,368	1,212,884	-	-
			31.12.2022	31.12.2021
			Rs.	Rs.
Bank balance held at HNB PLC			5,000	5,000
Money Market Account balance held at HNB PLC			50,086,424	6,737,836
Fixed deposit held with Senkadagala Finance PLC			25,220,766	63,820,274



Declaration by Trustees and Management Company as per SEC Circular No: 02/2009 on Guidelines for Trustees and Managing Companies of Unit Trusts Funds.

Hatton National Bank PLC, the Trustee and Senfin Asset Management (Private) Limited, the Managers of the Senfin Money Market Fund hereby declare that

- the requirements of the Guidelines for Trustees and Managing Companies of Unit Trust Funds set by the Securities and Exchange Commission of Sri Lanka have been complied with during the year.
- 2. the transactions were and will be carried out at an arm's length basis and on terms which are best available for the fund, as well as act, at all times, in the best interest of the fund's unit holders.

Director

Management Company

Director

Management Company

Trustee of the Fund

Management Company Information

Managing Company

Senfin Asset Management (Pvt) Ltd 267, Galle Road Colombo 03. Sri Lanka T: +94 11 2102000 F: +94 11 231 4831

Web: www.senfinassetmanagement.com

Bankers

Commercial Bank of Ceylon PLC Kollupitiya Branch 285, Galle Road, Colombo- 03.

Hatton National Bank PLC Head Office Branch,HNB Towers No 479, T B Jayah Mawatha P O Box 837 Colombo 10.

> Nations Trusts Bank PLC No 242, Union Place Colombo 02.

Auditors

KPMG Sri Lanka Chartered Accountants 32A Sir Mohomad Macan Markar Mawatha, Colombo 03.

Lawyers

Nithya Partners Attorneys-at-Law No. 97A, Galle Road Colombo 03.

NOTES
••••••
••••••
•••••••••••••••••••••••••••••••••••••••
••••••
••••••
••••••
•••••••••••••••••••••••••••••••
•••••••••••••••••••••••••••••••••••••••

Senfin Asset Management (Pvt) Ltd

(A fully owned subsidiary of Senkadagala Finance PLC)

Correspondence Address

3rd Floor, No 180, Bauddaloka Mawath

Colombo 04. Sri Lanka

T: +94 11 2102000

F: +94 11 231 4831

Web: www.senfinassetmanagement.com

Email: Sfam.info@senfin.com

Registered Address

109.010.00 / 100.000

267, Galle Road Colombo 03. Sri Lanka

T: +94 11 2102000

F: +94 11 231 4831

Web: www.senfinassetmanagement.com

Email: Sfam.info@senfin.com

© 2022 Senfin Asset Management (Pvt)Ltd. All rights reserved.